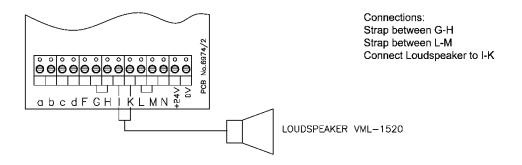


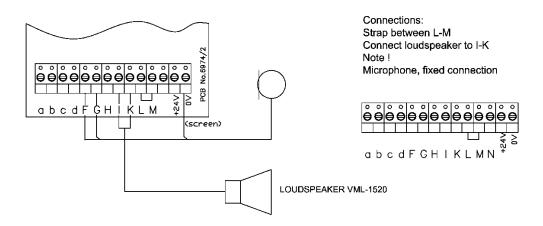
VMP-stations Connection of External Equipment

Item Number	Item Name	Description
1020600315	VMP-503	MAIN STATION, WALL MOUNTED WITH LOUDSPEAKER, 26034 IP65
1020600305	VMP-530	MAIN STATION, WALL MOUNTED W/O LOUDSPEAKER 26033 IP65
3006202035	VMP-530VHM	MAIN STATION W/HANDMIC.in WT cabinet

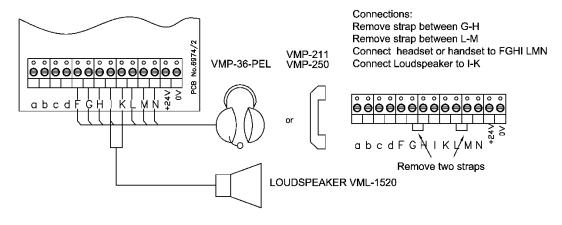
1 External loudspeaker VMP-530, VMP-503



2 External loudspeaker VMP-530VHM

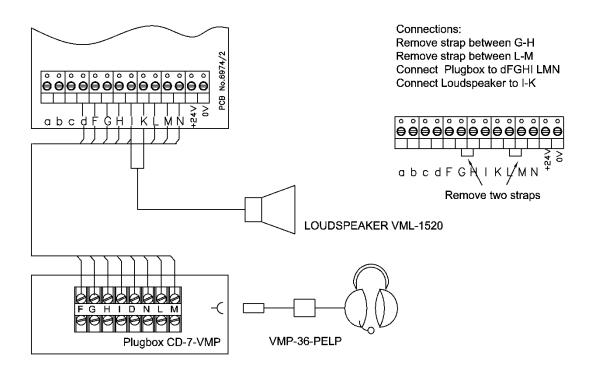


3 External loudspeaker, Headset & Handset VMP-530

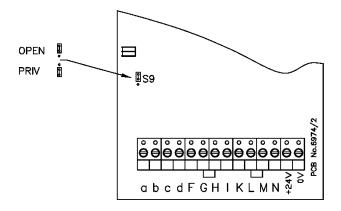




4 External loudspeaker, plugbox CD-7-VMP, VMP-530, VMP-503



5 Privacy settings, all stations



Permanent Private Mode

The station should be set in permanent private mode by setting an internal strap S9 to the Private (PRIV) position. When the internal strap is set to the Private (PRIV) position, the station will still ring for incoming calls.

The internal strap is accessible from the top of the PCB No.6974/2. To set the internal switch to Private:

- Default setting is OPEN
- 2. Move and set the strap in PRIV position

DOC NO.



