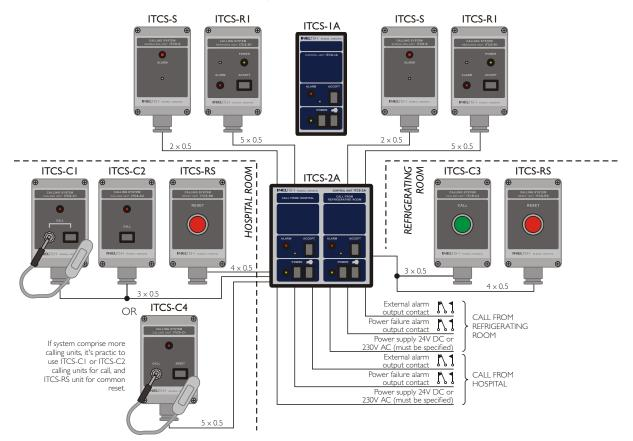
# CALLING SYSTEM type ITCS-A

(WITH ALARM ACCEPTANCE ON THE PLACE OF CALL) For versions ITCS-1A-5, ITCS-1A-10 and ITCS-1A-15 see separate leaflet.



Calling system type ITCS-A is realised using control unit type ITCS-IA (single) or ITCS-2A (double), arbitrarily number of calling units type ITCS-C1, ITCS-C2, ITCS-C3 and/or ITCS-C4 and reset unit type ITCS-RS. If calling unit type ITCS-C4 is used, it comprises also the call reset function, so there is no need for further reset units. System can be additionally equipped with signaling units type ITCS-S and repeater units type ITCS-RI.

#### PRINCIPLE OF OPERATION

By operating "POWER" switch on the control unit ITCS-IA (ITCS-2A), power supply is turned on. Pressing push button "CALL" situated on the calling unit ITCS-C1, ITCS-C2, ITCS-C3 or ITCS-C4, call starts. Audio and visual alarm is on. Pressing the "ACCEPT" button on the control unit ITCS-1A (ITCS-2A) or repeater unit ITCS-R1 call is accepted. Audio alarm goes off, but visual signalization remains until the call is reset by push button "RESET", on ITCS-RS or ITCS-C4 (situated on the place from where call was done). This feature insures that alarm will be present and visible until someone checks why and from where the call is done.

### **TECHNICAL CHARACTERISTICS**

230V AC or 24V DC (must be specified during ordering) • Power supply: cc2 3\A/

<ul> <li>Consumption:</li> </ul>	Control unit ITC
----------------------------------	------------------

Control unit ITCS-IA	3W
Control unit ITCS-2A	6W
Repeater unit ITCS-R1	W
Signaling unit ITCS-S	0,8W
Calling unit ITCS-C1, ITCS-C2	0,3W
Calling unit ITCS-C3	0,4W
Calling unit ITCS-C4	0,3W
Reset unit ITCS-RS	0,4W

- Control unit for single ("CALL from HOSPITAL", "CALL from REFRIGERATING ROOM") or double call ("CALL from HOSPITAL and REFRIGERATING ROOM")
- C.O. voltage-free contact (125V/3A) for EXTERNAL ALARM
- C.O. voltage-free contact (125V/3A) for POWER FAILURE ALARM
- Red LE diode and buzzer for call indication
- Calling units ITCS-C1 and ITCS-C4 with push button on cable suitable for using near hospital's bed
- Water resistant (IP 56 protection) calling unit ITCS-C3 and reset unit ITCS-RS suitable for using in refrigerating space
- Illuminated push button on calling unit ITCS-C3 insures visibility in dark spaces



NELTEH RIJEK

ALARM

DL UNIT ITCS-1/


ACCEP

#### ITCS-I, ITCS-2

- Control unit for indication and acceptance of call, used in calling system type ITCS
- ITCS-1 for single call; ITCS-2 for double call (same functions but doubled, electrically completely separated)
- Call is indicated by buzzer and red "ALARM" LE diode
- "POWER" switch to turn on/off supply of whole system
- Power ON is indicated by green LE diode
- "DIMMER" switch to reduce intensity of green LE diode
   "ACCEPT" push button for call acceptance (completely resets call)
- Relays for external and power failure alarm
- Flush mounting (bulkhead on request)
- Weight: ITCS-1: 0.35kg (24V); 0.94kg (230V) ITCS-2: 0.64kg (24V); 1.86kg (230V)

### ITCS-IA, ITCS-2A

- Control unit for indication and acceptance of call, used in calling system type ITCS-A
- ITCS-IA for single call; ITCS-2A for double call (same functions but doubled, electrically completely separated)
- Call is indicated by buzzer and red "ALARM" LE diode
- "POWER" switch to turn on/off supply of whole system
- Power ON is indicated by green LE diode
- "DIMMER" switch to reduce intensity of green LE diode
- "ACCEPT" push button for audio alarm acceptance visual signalization remains until call is reset on ITCS-RS or ITCS-C4
- signalization remains until call is reset on IIC
- Relays for external and power failure alarmFlush mounting (bulkhead on request)
- Weight: ITCS-IA: 0.35kg (24V); 0.94kg (230V) ITCS-2A: 0.64kg (24V); 1.86kg (230V)





•

Æ

Ð



### • ITCS-R

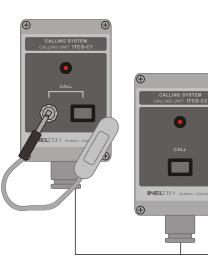
- Repeater unit for indication and acceptance of call, used with ITCS-I or ITCS-2 only
- Call is indicated by buzzer and red "ALARM" LE diode
- Power ON is indicated by green LE diode
- "ACCEPT" push button for call acceptance (completely resets call)
- Bulkhead mounting (flush on request)

Æ

• Weight: 0.26kg

#### ITCS-RI -

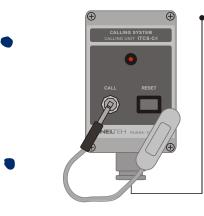
- Repeater unit for indication and acceptance of call, used with ITCS-I A or ITCS-2A only
- Call is indicated by buzzer and red "ALARM" LE diode
- Power ON is indicated by green LE diode
- "ACCEPT" push button for audio alarm acceptance visual signalization remains until call is reset on ITCS-RS or ITCS-C4
- Bulkhead mounting (flush on request)
- Weight: 0.26kg



### ITCS-CI, ITCS-C2

- Calling unit, used in ITCS and/or ITCS-A calling system
- Push button "CALL" for calling
- ITCS-C1 with additional push button on cable suitable for using near hospital's bed; ITCS-C2 (same functions but without push button on cable)
- Call is indicated by red LE diode (it lights until call is accepted and completely reset)
- Bulkhead mounting (flush on request)
- Weight: ITCS-C1: 0.34kg ITCS-C2: 0.21kg

# INELTEH



# ITCS-C4

- Unit for calling and call reset, used in ITCS-A calling system
- Push button on cable for call (suitable for using near hospital's bed)
  - Call is indicated by red LE diode
- "RESET" push button for call reset (completely resets all audio and visual signalization in system)

.

- Bulkhead mounting (flush on request)
- Weight: 0.34kg

#### ITCS-C3

- Calling unit, used in ITCS and/or ITCS-A calling system
- Water resistant (IP 56) illuminated push button for calling
- Green bulb in push button lights all the time (when
- system is on), to insure visibility in dark spaces • Bulkhead mounting (flush on request)
- Weight: 0.23kg





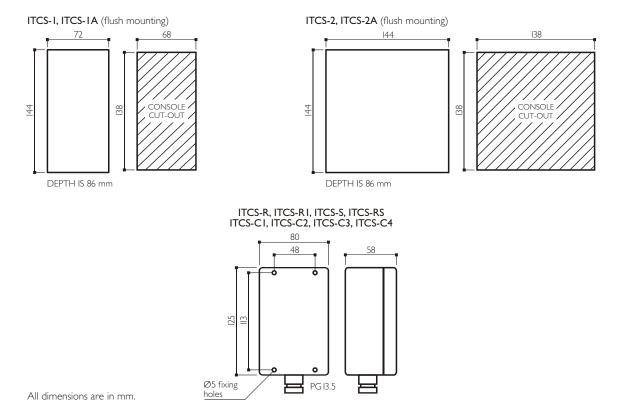
# **ITCS-RS**

- Reset unit, used in ITCS-A calling system
- Water resistant (IP 56) illuminated push button for call reset
- (completely resets all audio and visual signalization in system)
- Used in combination with ITCS-C3 calling unit, in system for call from refrigerating room
- ${\ensuremath{\,^\circ}}$  Can be used for common reset as a part of hospital calling system (in case when ITCS-C1 and/or ITCS-C2 calling units are used)
- Red bulb in push button lights when call is done, until call is reset
- Bulkhead mounting (flush on request)
- Weight: 0.23kg

#### ITCS-S •

- Signaling unit for indication of call, used in ITCS and/or ITCS-A calling system
- Call is indicated by buzzer and red "ALARM" LE diode
- Both, audio and visual alarm are present until call is accepted and completely reset
- Bulkhead mounting (flush on request)
- Weight: 0.24kg





#### INELTEH

Ljubljanska cesta 7, HR-51000 Rijeka / Croatia / tel. ++385 51 274 536 / fax 712 122 / inelteh@inelteh.hr / www.inelteh.hr